

Noah's family found favor with God because of his devotion to the LORD (Genesis 7:1). Noah's life affected not only his family, but also the animals that went into the ark. Imagine how kind Noah must have been to each of God's creatures!

YOU WILL NEED:

- Colored Pencils* or Colored Marker* • Scissors
- Pencil*
- Paper
- Glue Stick
- Paperclips • Flat Pliers 🔇




DIRECTIONS:

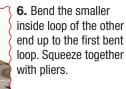


1. Print out the pages in the attachment on a color printer. You will need one copy of Noah and his family and two copies of the animals.



5. With the pliers, bend the single loop end of the paperclip up at a 90° angle.







9. Make enough holders for Noah, his family, and all the animals.

10. Insert the

the holders.

paper figures into



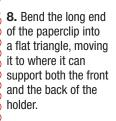
2. Cut out the printed sheets along the solid lines and fold them along the dotted lines.



4. Make sure to leave enough room at the bottom edge for the paperclip. The front and the back will look the same.



7. Unbend the long end.



11. After you're done playing with them, you can store the figures in the ark that you made. Isn't God's love for all His creation amazing?

* You only need these if you need to make or color your own people and animals.

