

Like Joseph, we can put our trust in God, knowing that He will show us the way we should walk (Psalm 143:8). Make this ornament as a reminder that Jesus is Immanuel, "God with us."

## YOU WILL NEED:

- Plain Fabric or Felt
- 1 Styrofoam Ball 11/2"
- Thick Cream-colored Thread
- 6 White Pipe Cleaners
- Compass & Pencil
- Nylon Stockings
- Black, Red Markers
- 1 Wooden Ball 11/2"
- Cloth Stem Wire
- 10 Dowels 12"
- White Ribbon
- Shaggy Yarn
- Cardstock
- Scissors
- Jute Cord
- Burlap
- Ruler
- Tape
- Cutters

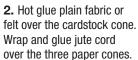


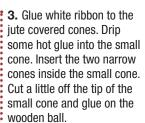


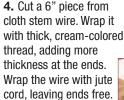
## **DIRECTIONS:**



1. You will need to cut out 3 quarter-circles with a 41/2" radius – one from cardstock and two from paper (see attachment for pattern). Cut out 1 more quarter circle from paper with a radius of 3". Roll them up to make 1 regular cardstock cone, 2 narrow paper cones and 1 small paper cone. Secure with tape.









yarn to the head.

5. Hot glue the

arms to the angel.

Hot glue shaggy



6. Twist two wings from white pipe cleaners for the angel. Trim off the excess.

7. Hot glue wings

to angel. Draw the

eves and mouth.

bow. The angel is

Attach a small

ready.



8. Pull the nylon stocking over the Styrofoam ball. Gather with thread at the bottom and trim off excess material. Cut off the tip of the cone and hot glue the head to the cone.



9. Draw eyes (closed), mouth, hair and beard for Joseph.



10. Cut a 6" piece from cloth stem wire. Wrap it with thick, cream-colored thread, adding more

thickness at the ends. Hot glue the arms to the cone. Bend them into a sleeping position.





**11.** Hot glue two 12"x8" frames made from dowels. Tie the frames together at the top. Hot glue

9 or 10 four-inch dowels across the bottom. Hot glue burlap to the base.





**12.** Write on a piece of cardstock: "God is with us". Cut out and attach to roof. Make a bed for Joseph. Stand the angel inside. The ornament is ready.

3abnkids.tv

Adult assistance is suggested.



